#### **Teamwork that Works!**

# Asset Mapping as a Tool for Equitable and Effective Student Teams

Jill Allenbaugh MD MS Karen Lin MD MPH

Lewis Katz School of Medicine at Temple University





## Introductions


• Who we are

• Why were we interested in using asset maps as a tool in our classroom?



# Reflection


- What brought you to this session today?
- What experience do you have with teamwork in your classroom?





When I die, I want the people I did group projects with to lower me into my grave so they can let me down one last time.







### When we asked our students...





Lewis Katz School of Medicine

# Objectives

- Cite asset mapping as a tool to create effective teams
- Create your own asset map
- Utilize asset mapping as a method to build an effective team and solve a new problem



## Asset Mapping-Background

Where did this concept come from?

What is the value to teams dynamics?

What is the value to students?

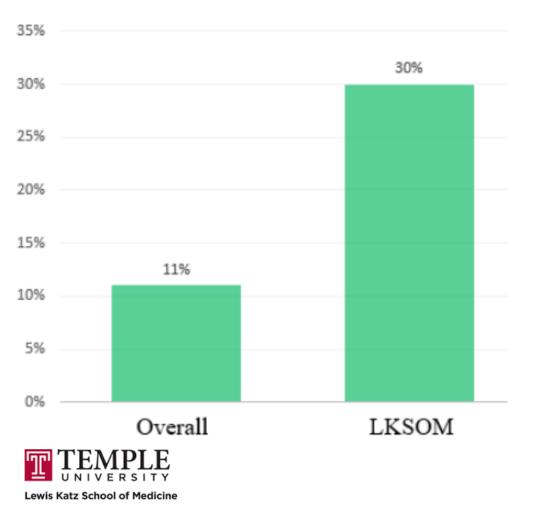




Scan me!

# Diversity

#### Percentage of URM Students Overall vs LKSOM



- AAMC reports 11% of students in medical schools identify as underrepresented in medicine
- At LKSOM, ~30% of students in both our M1 and M2 classes are underrepresented in medicine

# Asset Mapping Curriculum

- 21 page toolkit with outside course work, in class work, reflections and grading for faculty
- Total time: ~6 total hours
- 7 assigned articles to read
- 1 team question write up
- 2 reflective essays at 2-3 pages each
- 3 parts for faculty to grade/give feedback
- Toolkit includes a suggested implementation timeline

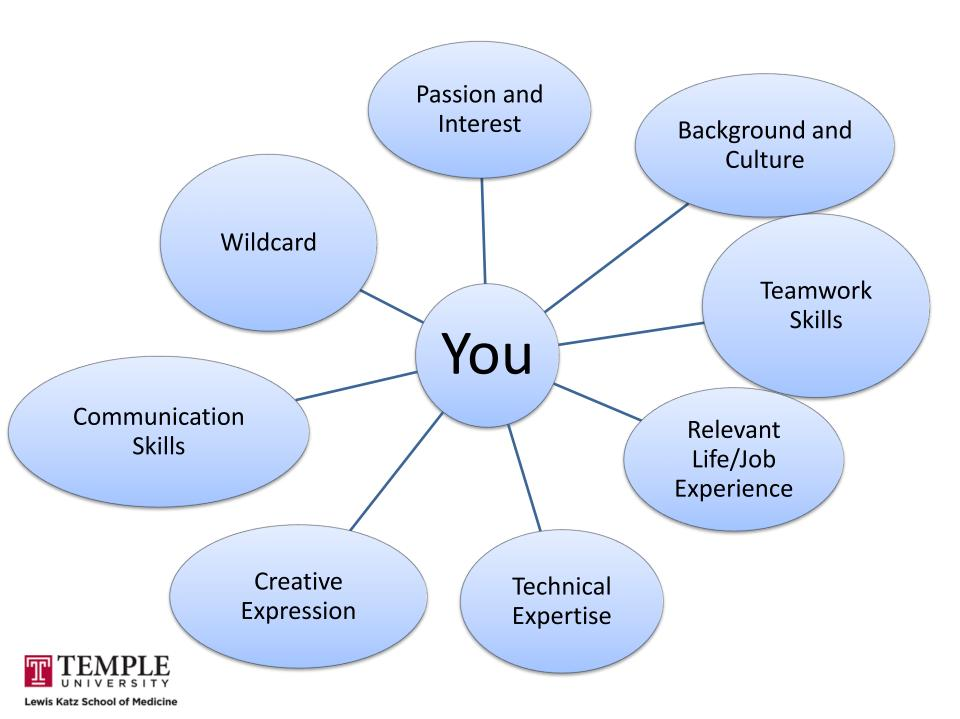


# Asset Mapping Curriculum

Imp	lementation	Timeline

MODULE #1 Before teamwork begins, outside class (90 min) WHEN	MODULE #2 After individual asset maps are complete, <u>when</u> <u>first team task is</u> <u>assigned,</u> in class (30 min)	MODULE #2 Linked to each assignment <u>throughout</u> project, students fill in BEFORE assignment is due, outside class (5 min)	MODULE #3 <u><sup>1</sup>/<sub>2</sub> way to ¾ way</u> <u>through team-</u> <u>based project</u> , outside class (60-90 min)_	MODULE #3 After required readings and homework questions are complete, <i>in class</i> (30-40 min)	MODULE #3 After team processing activity is complete, <i>out</i> <i>side class</i> (60-90 min)
WHAT Asset map, self- assessments, & reflection essay	Team asset chart (team activity)	Asset-based cover sheet: who will do what, based on	Required reading and homework	Team dynamics processing &	Associated reflection (individual)
(individual)		what assets & areas to develop (team activity)	questions (individual)	discussion (team activity)	(





When	August 2022 Orientation
What	Students placed in first semester teams
	Students created asset map, met their teammates and created goals for their team
	(Module 1 and 2)
	Time: 60 min



\*All parts were completed during class time

When	October 2022 Mid Semester
What	Students met with their teams to reflect on their assets and team dynamics
	(Module 3)
	Time: 45 min



\*All parts were completed during class time

When	January 2023 Mid year
What	Student changed teams for the next semester
	Students met with original team to reflect on wins; Then met with new team to revise asset map and to create new team goals
	(Module 3; then Module 1 and 2)
	Time: 90 min



\*All parts were completed during class time

When	May 2023 End of year
What	Evaluation of asset map curriculum via student survey

Time: 2 min



\*All parts were completed during class time



### Asset Map Time!

• Create your own asset map



# Bringing the concept to life

- Break into teams
- Share your assets with your teammates



# Bringing the concept to life

- Your team task:
  - Plan a fundraising event to benefit CAT
  - Make it go viral!

- Identify team assets
- Identify gaps that team members can flex into



# Share Out

 How did identification of individual and team assets help in this team task?



For me, my team was the only thing really keeping me going. I struggled to find motivation this entire year, but having my team support me and be a positive presence every SGD/CRC was wonderful. I don't know how I would have survived trying to take on everything on my own.



## **Additional Resources**

If you are interested in implementing this in your courses

 <u>https://teaching.temple.edu/edvice-</u> <u>exchange/2021/03/asset-mapping-equity-</u> <u>based-approach-improving-student-team-</u> <u>dynamics</u>



### Thank You! Any Questions?





# Survey

- Please take the last 5 minutes to fill out the survey
- Jill Allenbaugh Jill.Allenbaugh@tuhs.temple.edu Twitter: @jmallenbaugh
- Karen Lin

Karen.Lin@tuhs.temple.edu Twitter: @KarenLinMD

